
Mobile Point of Care
Technology in Nursing
Education: Benefits &
Overcoming Hurdles

PRESENTED BY:

Renee McLeod, PHD, APRN, CPNP, FAANP



Our Speaker



Renee McLeod, PHD, APRN, CPNP, FAANP

"We must teach for the future.
This means teaching to
FIND rather than to know,
QUESTION, rather than answer,
ACHIEVE, rather than accomplish,
INSPIRE rather than inform"

Today

- Using technology in the educational setting
- Overcoming hurdles to adoption of mobile digital point of care technology
- Using mobile devices in the classroom
- Using mobile devices in the clinical setting
- Demonstration of Nursing Constellation Plus



Technology in Educational Setting

- Solutions
 - Web based
 - Mobile Apps & Tools
- Why use mobile tools



Benefits of Using Digital References

- Speed
 - Search multiple resources at once
- Accuracy
 - Trusted information
 - Don't rely on Google
- Learning on the Go
 - Students always have their smartphone



Institutional hurdles of Digital Adoption

- Stakeholders
 - Deans
 - Department Chairs
 - Curriculum Committees
 - Faculty
 - IT Departments
 - Students
 - Bookstores
 - Clinical sites
- Conflicting motivations
- Cost



Solutions

- Start by rethinking what you already do
- Address faculty resistance by demonstrating application
- References you know and love are available for all mobile devices
- Look for integrated software that will allow you to link your existing courses into an integrated mobile-centric curriculum like Skyscape





















Integrating Mobile Devices in the Curriculum

- Who is in charge of the curriculum?
- Are you in the process of a curriculum revision?
- Who are your early adopter faculty?
- IT support not required



Implementing Mobile Devices into the Curriculum

- Technology review committee
- Plan time for faculty to get together to discuss their issues, new hardware and software
- Provide a time when faculty can see and play with different hardware and software
- Have faculty review software



Implementing Mobile Devices into the Curriculum

- Mobile devices in the curriculum work best when there is an integrated approach to the curriculum and courses
- When to implement?
 - Which program?
 - Which class?
 - Which course?
 - Requirements of students
 - Appropriate use of technology in the classroom and clinical setting
 - Proper technology Etiquette
 - Airplane mode



Implementing Mobile Devices into the Curriculum

- Plan training meetings where <u>ALL</u> the faculty learn how to use the devices and can start working with the programs that are loaded on the devices.
- Provide students and faculty with a list of any optional or required equipment (headphones, keyboard, cover, etc)
- Arrange for monthly brown bag luncheons where faculty can share what they have learned
- Encourage the faculty to use their device and software in their own clinical practice



Using Mobile Devices in the Curriculum

- Introduce all the software and demonstrate it during orientation
- Faculty and students need to know how to load software, evaluate software, and update software
- Be sure and continue this in each course
- Include programs for time management, organization, calendar, statistical analysis
- Recognize that students will have their devices full of other software




Implementing Mobile Devices in the Classroom

- Students come prepared to class
- Classroom time is treated as clinical time
- Work in pairs (change each class or case)
- Case studies, surveys, quizzes, videos, digital images, library resources, e-mail, discuss internet access and wi-fi
- Use as reference for homework or in-class question and answer.
- Assessment



Using Mobile Devices in the Clinical Setting

- Use case presentations in class to allow students to practice accessing information and checking facts so they are ready for clinical
- Provide cases that include multiple patient assignments or a new assignment the day of clinical
- Clinical faculty (especially part time) and preceptors need to use the same software tools as the students




Issues in the Clinical Setting

- Work with stakeholder facilities to create appropriate and realistic technology policies
- Work to allow students and staff to use mobile devices as ports to access the electronic medical record
- Teach students how to keep information confidential regardless of the medium



Nursing Constellation Plus™ Demo

- Nursing Constellation Plus[™] includes 7 essential mobile and web nursing references.
- Quickly find information using
 - Smartsearch
 - Smartlinking / Cross-referencing
 - Bookmarks
 - History



WRAP-UP POINT-OF-CARE TECHNOLOGY IN NURSING EDUCATION: BENEFITS & OVERCOMING HURDLES

Q & A

POINT-OF-CARE TECHNOLOGY IN NURSING EDUCATION: BENEFITS & OVERCOMING HURDLES

Ask a question



Please post your question in the chat window.

Thank You

- Contact us for more information on Skyscape Solutions
 - Email <u>sales@skyscape.com</u>
- RESOURCES referenced in Webinar
 - Nursing Constellation Plus
- To learn more about Skyscape offerings visit:
 - www.skyscape.com/education
- To view Webinar Series On-Demand:
 - www.skyscape.com/nursingwebinars2018
- Questions:
 - Email webinar@skyscape.com